

At Karndean we see flooring differently...

We travel the world in our quest to bring you exceptional floors that inspire and delight. From the ancient forests of Europe, to the remote Australian outback and beyond, we seek out expressive and intriguing forms in the natural world to influence our unique floor designs.

By combining these original features with cutting edge design, we create simply beautiful floors you'll love for a lifetime.

~



From our home to your home	
Our ranges	9
Choose your format: gluedown	10
Choose your format: rigid core	11
Choose your colour	12
Top tips	18
Your design journey	20
Sample service	
Visit your local retailer	
Visit our showroom	25

Wood

Art Select	26
Van Gogh	
Knight Tile	70

Stone

Art Select		84
Van Gogh	۱	94
Knight Tile	9	104

Abstract

Our ranges at a glance	8
Heritage Collection	C
Kaleidoscope	2

Accessories and design elements

Decorative borders	150
Design strips	.152

Resources and further information

Transferable purchase guarantee	154
Caring for your floor	.155

From our home ...

Our past

It all began in 1973 when a former flooring installer created a small business called Karndean. Initially trading as a flooring distributor, he soon set his focus deciding the future was with luxury vinyl flooring. With the belief that flooring shouldn't just be practical, it needed to be beautiful as well, he began to travel the world, seeking inspiration for what are now the most realistic luxury vinyl flooring products on the market.

The Karndean team worked out of the family house for several years with the family's trusty dog Smokey, the Great Dane who is still present on Karndean's logo today. Although much has changed since 1973, we are proud to say that many of our early employees, including some who worked out of the original family home, are still with the company today.





Our present

When we design product, we design with our customers, our colleagues and our communities in mind. We call it designing for life and this ethos sits at the heart of everything we do.

Every one of our floors is unique to us having been lovingly created by our inhouse team selecting natural woods and stones to work with, taking the time to carefully replicate the knots, grains and textures found in these products into our designs.

Now stretching across the globe, beyond the walls of the original house, the Karndean family and employees continue to move forward with the same passion to deliver beautiful, innovative designs for your home.

... to your home for over 50 years

When we say Karndean floors are designed for life, we don't just mean they're guaranteed to last a lifetime. We mean a floor you'll feel a lasting connection with, because you make a Karndean floor your own. You choose the warmth, the welcome, the mood, the style. That's what makes it a floor you feel proud of for years to come. And we mean a floor for the life ahead of you. A strong foundation for the memories you'll make.

Might you go down on one knee here?

Be carried across the threshold on it?

Watch a baby's first steps across it, or house train the dog on it?

Paint monsters, build dens, host parties, smash vases?

Laugh, cry, wrestle, dance?

What makes a Karndean floor special from day one - the pride, the joy, the ease - will all stand the test of time.

You can count on Karndean to be with you every step of the way.

Tortora Breccia Marble VGT3018 with DS24 3mm design strip

It's a new day

And we're ready to create a better tomorrow!

It's a continuing journey, and there are no shortcuts. But we know now is the time for everyone to begin taking bigger steps. Ours is a promise to think differently, act decisively, and create real change.

It's a promise to Evolve.

Five decades ago, our family-owned business was founded on innovation, bold action and a pioneering spirit. Fifty years later, those same ideals guide us forward. Because the future demands change.

It's time to create a better tomorrow.



Confront climate change

Our products prioritise sustainability through remarkable longevity, with a guaranteed service life of 35 years for residential use. This extended durability has a significant positive environmental impact over time, promoting a more eco-friendly future.



Health & wellbeing

Our products prioritise wellbeing, surpassing mere aesthetics. Free from harmful substances like heavy metals and unsafe phthalates, they're certified for indoor air quality post-installation. Our dedication to healthy interiors extends to using water-based or solvent-free adhesives, minimizing VOC emissions. Your health and comfort are central to our designs.

Sustainability is a journey that requires a roadmap.

Ours is a detailed model that includes six areas of focus.





٢	۲	-	0	-	7	l
į		ſ)	1		l
ŝ		l		Ċ		I
	-					н

Supply chain transparency

Third-party certifications for environmental and social responsibility, including fair treatment and safe conditions for workers. Our factories prioritise recycled materials and recyclability, to eco-friendly product packaging, setting the benchmark for environmental responsibility. Certified manufacturing adhering to ISO 14001 and ISO 9001 standards.



Education

We educate employees about the importance of sustainability, helping them understand what role they play and devise new ways of working. By conducting CPD classes, we actively contribute to the training of professionals in the design, construction, and built industries.

Inclusion & diversity

We prioritise equity, inclusivity, and diversity, fostering them through engagement and education. In our workplace, we celebrate everyone's contributions as responsible corporate citizens. These values influence our environmental policies, responsible sourcing/trading, and contributions to communities. Our founder's principles still shape our commitment to responsible operations.



Sustainable use of resources

We prioritise the use of recycled materials in our products, with all of them incorporating up to 50% recycled PVC in their backing layers, sourced from post-production waste. We validate our contribution to reducing landfill and promoting recycling.



Designed for peace of mind

Durable

Karndean Designflooring gives you the look and feel of natural products with the durability and resilience of luxury vinyl.

Easy to clean

Easy to clean with a sweep and mop. Doesn't require sanding, varnishing or staining.

100% waterproof

All Karndean floors, no matter which design you choose, are 100% waterproof.

Comfortable underfoot

Each of our floors are comfortable underfoot, perfect for all the family.

> White Painted Oak KP105* Pale Limed Oak KP94* *Custom cut.

Dur ranges

We know that style is personal and every space is different. To help you find the right floor for your home, see what each of our ranges has to offer:

Knight Tile

Our widest, most accessible range of wood effect planks and stone effect tiles to suit every home. Available in gluedown and rigid core fitting formats.

Gluedown: 2mm thickness | 0.3mm wear layer **Rigid core:** 4.5mm thickness | 0.3mm wear layer



🗖 Van Gogh

From European oaks to salvaged timbers, the mix of classic yet contemporary products in our Van Gogh range suits every style and décor. Available in both gluedown and rigid core fitting formats.

Gluedown: 3mm thickness | 0.55mm wear layer | Micro bevelled edges **Rigid core:** 5.5mm/6.5mm thickness | 0.55mm wear layer | Micro bevelled edges

Art Select

Full of charm and character, our premium Art Select range brings the natural beauty of real wood and stone to life in your home thanks to its deep bevelled edges and handcrafted grain detailing.

Gluedown: 3mm thickness | 0.7mm wear layer | Bevelled edges

Heritage Collection

Inspired by the look of classic geometric tiles, our Heritage Collection features an array of striking designs.

Gluedown: 2.5mm thickness | 0.55mm wear layer

Kaleidoscope

3D impact, movement, and visual contrast, for statement floors and effects in contemporary homes.

Gluedown: Cut from existing designs













Our gluedown ranges offer our widest choice of colours and formats. Features such as textured emboss or our premium handscraped finish, wide bevels or flat edges make each range unique to Karndean and serve to highlight the faithful replication of the original wood and stone that inspired each of our products.







Create intricate designs

Create intricate designs by combining multiple laying patterns with decorative borders and design strips to create a floor unique to you.

No expansion gap required

Karndean gluedown products can be fitted tight against straight and curved walls and fixtures, meaning no need to leave and cover up any expansion gaps.



Fully customisable

Cut to create bespoke designs and combine wood and stone patterns in a variety of ways to create a fully customised floor personal to you.





Our rigid core ranges offer quick and easy installation and excellent acoustic benefits. They can be installed over most existing hard surface floors or uneven floors without the worry of exposing any imperfections underfoot, thanks to our innovative K-Core® technology. Our rigid core products also feature a patented click-locking mechanism and pre-attached acoustic foam backing for guick and easy installation.



Preserves existing floors

Our rigid core ranges can be laid over most existing hard floors, therefore preserving them, perfect for renovating rented or listed buildings.

Excellent acoustics

The noise from kids' bedrooms, play rooms and loft conversions are reduced by as much as 21dB thanks to our patented K-Core[®] technology and pre-attached acoustic backing. This unique sound-absorbing construction also helps reduce impact noise within a room. Compared to laminate or stone floors, our rigid core products are exceptionally quiet and the perfect choice for busy family homes.

Quick and easy to install

Minimise upheaval with reduced subfloor preparation and fit a new floor in less time with a patented clicklocking mechanism; making our rigid core designs up to 30% quicker to install than other floor types.

Suitable for new builds and extensions

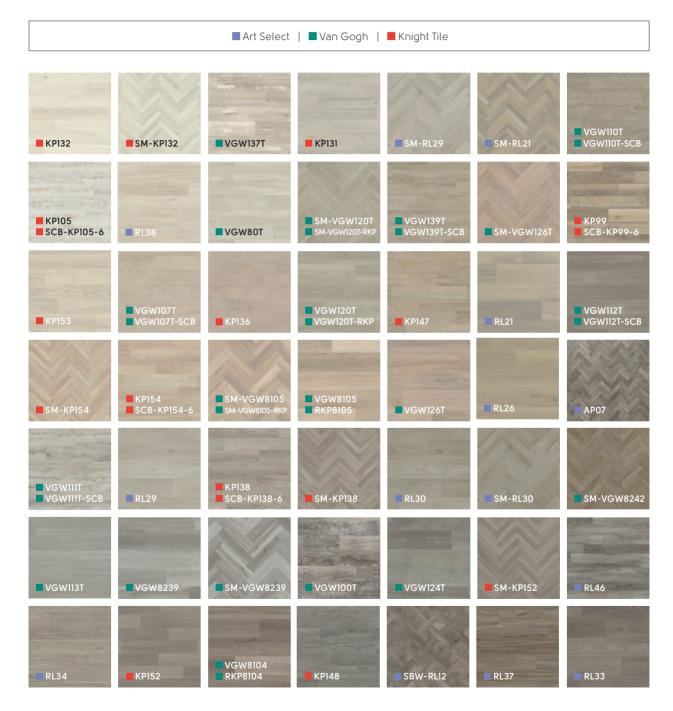
Our rigid core ranges are suitable for fitting over damp subfloors found in some new build homes and newly built extensions, reducing the time spent waiting for the floors to dry.

Installs over most existing hard floors

Due to the innovative K-Core[®] layer, our rigid core designs can be laid directly over most existing hard floors without the need for extensive subfloor preparation.


Choose your colour...

Here is a quick guide to all our wood designs by colour tone.



RL32	RL23	RL22	SM-RL22	SM-KP95	RL39	VGW8IT VGW8IT-SCB
RL35	SM-RL26	VGW84T	RL47	KP95 SCB-KP95-6	VGW8242	VGW138T
KP144 SCB-KP144-6	SM-RL24	SM-KP99	RL24	VGW83T	RL12	VGW99T
VGW136T	VGW8101 RKP8101	SM-VGW8241	RL41	RL42	VGW8112 RKP8112	КР96
SM-KP144	VGW8241	VGW82T VGW82T-SCB	SM-VGW8116 SM-VGW8116-RKP	VGW8107 RKP8107	RL40	K P103
VGW8116 RKP8116	AP08	КР104	K P141	RL27	RL36	VGW123T VGW123T-RKP
RL13	SM-RL27	VGW125T	RPL-EW21	RL28	SM-RL28	SM-VGW123T SM-VGW123T-RKP

Art Select | Van Gogh | Knight Tile







Here is a quick guide to all our stone designs by colour tone.





Top tips for designing your perfect floor





Mix & Match

Changing the angle your floor is laid at can have a huge impact on your space.

Try a 45 degree angle to create a sense of flow to the room, or consider mix and matching laving patterns if you have a large open plan space to create subtle zoning.

Make it your own

A design strip can change the overall look of your floor, whether it's paired with a stone effect tile for a grout look, or with a wood plank to accentuate each plank and emulate floorboards - the choice is yours! Our design strips can also be used to create keyline or tramline borders around the edge of your room for a subtle design feature to frame the space or for more of a statement, incorporate a decorative border.

For more information, see page 150 Grey Riven Slate STI6 | SCB-STI6-18 Grey Riven Slate **ST16** with DS12 3mm design strip and Windsor border RLOI with DS07 3mm design

19

Lightitup

Do you have a lot of natural light in your space? Place your full-size samples in an area of your room to view them throughout all times of the day, as the varying lighting can change the look of your floor. The soft morning light enhances the lighter tones in the flooring, creating a cool hue. During mid-day, sunlight casts stronger shadows and a warm exposure on the floor.

Artificial lighting offers flexibility and control over the room's ambiance and mood. When selecting lighting, consider whether you will use warm white or bright white bulbs in lamps and what effect this will have on the flooring and overall feel of the space.

Consider the direction of natural daylight entering the room; a south-facing room receives consistent daylight throughout the day, while west-facing areas may have subdued morning light and intense afternoon light.

For more information on how to order your full size samples, see page 22



Hello herringbone

Herringbone has become a firm design favourite and it's easy to understand why.

Whether you're looking to add textural interest in an open plan home or visually enlarge a smaller room, a herringbone pattern will introduce a sense of flow with bags of personality.

With each of our herringbone designs also available in a large plank alternative, why not try a herringbone design to create a feature floor in your entrance hallway, complemented by its large plank companion throughout the rest of the house?

For a subtle twist on the classic, a double plank herringbone adds character and visual interest to any space. Or for maximum impact, combine two or three different designs to really express your individuality and create a statement floor unique to you and your home.

Follow our simple step by step guide on the following page to design your dream floor.





Your design journey

The first decision is: • wood or stone?

If your countertops are wood butcher block, you could opt for a wood design in the same shade or a contrasting shade. However, in this case, as there is a lovely white granite worktop to work with, we felt that stone was the way to go.



2. Next we needed to pick our main floor tile

For this kitchen we decided on Knight Tile's Grey Riven Slate as it worked well with the blue walls and neutral kitchen.

Choose your design components

As this is a stone design, we first considered whether or not we wanted to add a strip. You can go without, however a strip makes more of a statement so we definitely wanted one.

We narrowed it down to three: DS15 Clay, DS16 Charcoal and DS10 Chalk.

We decided on DS10 as it is smooth with minimal texture and the white gives a clean and minimalistic finish to the floor.

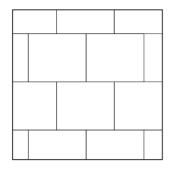


21

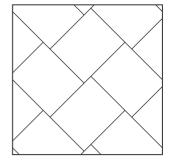
Iime to choose your laying pattern

You could lay the floor in a brick lay pattern, but for this floor we went for a herringbone effect to add more visual interest in the space.











Why not add a ready made border?

Now this floor could be finished, but... we weren't quite done yet!

We offer ready made borders that go perfectly with these tiles.

With three borders to choose from, we opted for the Windsor border to keep the space nice and light. It really worked and is the perfect finishing touch to this space.



With Karndean it's not just about laying the floor, but also how you design it. Just by reading the space and paying attention to detail, it's easy to create a stylish look that is unique to your home.

Sample service

When choosing a floor, take into account all of the surrounding materials and finishes. What colour will the walls or cabinets be? Will you have stained or white skirting boards? All of these items play a part in narrowing down your flooring choices.

Order free samples

Order six free chip samples to help narrow down your choices. These small samples are particularly helpful especially if you're looking to create a moodboard of ideas to get started.

Why not take advantage of our full-size sample service?

If you've narrowed your choice down to a few designs, and you're looking to get an idea of how each design will look in your room of choice against furniture and fabrics, our full-sized samples will guide you in making your decision.

Visit www.karndean.com to order your samples.







Bring your design ideas to life.

See your future floor with our interactive room viewer, Floorstyle. If you see a colour you like, try it from the comfort of your own couch.

Upload a picture of your room and get creative. Explore your options by changing your laying pattern and colours.

Karndean

0

Your samples 🗇 🚍

Visit www.karndean.com/floorstyle

Visityour local retailer

Our extensive network of independent retail partners are on hand to help you choose a simply beautiful floor that you'll love for a lifetime.

Knowledgeable and fully trained, our retail partners offer an environment where you can explore our flooring and design your dream home. You can be confident you are in safe hands. All our retail partners offer a full measure and quote service, have professional floor fitters who have been trained and have many years' experience in installing Karndean and can provide advice on cleaning and caring for your new floor.

Visit karndean.com/far to find your local retailer.



Karndean Inspire studios offer the ultimate showroom experience where you can view our full catalogue of designs and create a personalised floor.



Karndean Select showrooms display a wide range of designs and can help you try out laying patterns and other design features.



Karndean Partners are conveniently located with a selected range of designs on display and can order samples of your favourite floors.

> Karndean Designflooring



Our showroom is open by appointment only in order to provide all visitors with the best possible service and personal experience. An appointment can be made to meet with one of our design consultants or to simply browse our collection. If you live further away and it's too far to travel, we also offer remote design consultations with our experts over the phone or via video call.

During your visit we will discuss your project and we will be able to give you advice on everything from subfloor requirements and product design to aftercare.

Here's what you can expect:

- Introduction to our wide range of wood, stone and abstract designs with a personal guided tour.
- Explore your ideas and practical needs with your dedicated design consultant.
- Discover the benefits of our different formats; gluedown and rigid core.
- Live demonstrations of optional laying patterns, complementary borders and design features.
- Up to six free full size samples to take home and we'll put you in touch with a retail partner.

How to book:

Simply call our showroom direct on **01386 820182** or visit **www.karndean.com/showroom**

Karndean Showroom

Crab Apple Way, Vale Park, Evesham, Worcestershire WR11 IGP **Opening times:** Monday – Saturday: 9am - 5pm

Bank Holidays: 10am - 4pm




Full of charm & character

Our Art Select wood collection features our most intricate designs taking inspiration from ash sourced from the English countryside to oaks native to Spain's Basque region.

Detailed embossing techniques capture the look and feel of the knots and grain found in the original timber that inspired them. These highly realistic textured surfaces are combined with deep bevelled edges to define each individual plank, resulting in a collection that embodies luxury, sophistication and versatility.

The Art Select wood range features the natural warm tones of Golden Artisan Oak and cool grey hues of Canvas Oak with subtle handscraped finishes, to the deep chocolatey browns of Serrano Oak, ensuring there is something to complement every interior.



Our Inspiration

tones in line with this.

A single-smoking process a beautifully tonal floor. Our the subtle tonality of this





Dune Oak SM-RL24




Natural wood grain emboss

been finished with a handcrafted emboss, accentuating the natural look and feel of the wood that inspired it. Look out for our natural wood grain icon to see which of our designs



🛞 = natural wood grain emboss





Premium design

All of our Art Select designs have been hand crafted, with most featuring a hand scraped emboss cast from real wood for optimum authenticity. This, paired with the bevelled edges, adds character and elevates each design.









= natural wood grain emboss



Love the honey tones of Spring Oak? This colourway is available in three different styles: large plank, herringbone and basketweave. Choose the design that best suits your style, or mix and match to flow from room to room.

design strip





















Dawn Oak AP02
















Spanish Cherry AP05



Our Inspiration

The original boards that inspired our Reclaimed Chestnut were sourced from an Ohioan reclamation yard and our product designers were instantly enamoured by its strong variation and characterful appearance. Salvaged from floor joists, granary boards and roof rafters of traditional American barns and factories, the near extinction of the species in the early 20th Century, and subsequent national restriction on felling, means that American chestnut timber is now only available as a reclaimed material and is one of the rarest varieties of reclaimed hardwood.

The distinctive and natural features of Chestnut, along with the nail holes and raft marks, makes for a desirable flooring in both traditional and contemporary settings. Its eclectically rustic design, wide colour ranges from radiant tans to deep chocolates, along with a diverse and gorgeous grain structure that creates a strikingly unique floor.

To further enhance the authenticity of this, our Reclaimed Chestnut is also available in random plank sizes as well as an extra-large format plank, creating a truly remarkable flooring design











= natural wood grain emboss











() = available in gluedown | () = available in rigid core

T

Limed Linen Oak RL47 Tolsford Ash RL42 Canterbury Ash RL41 Create a statement Inspired by the ancient species of Ash, sourced

woods provide a high contrast design offering a subtle statement to any space.

Canterbury Ash RL41




Our

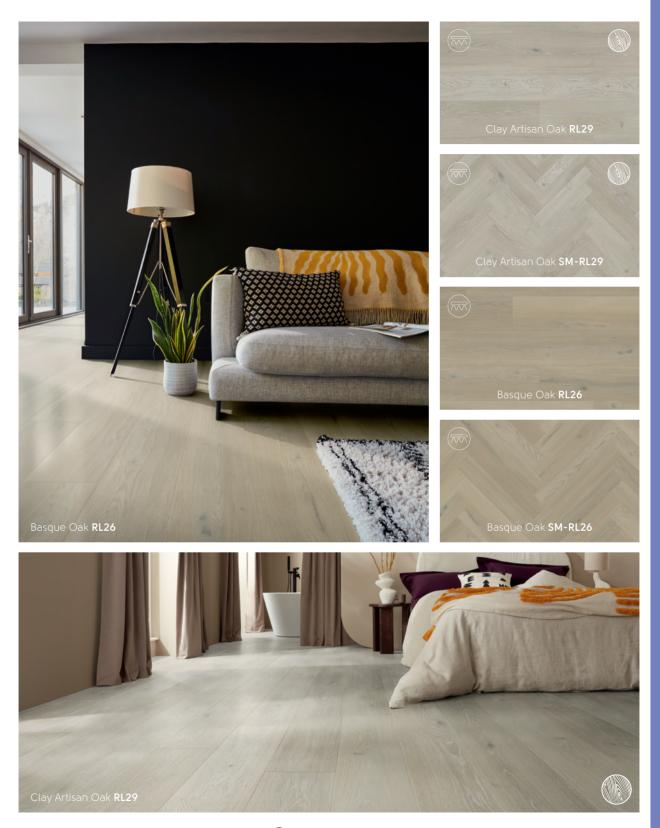
Drawing inspiration from a 400-year-old holm oak in the Basque country of Northern Spain, our Serrano Oak design is brought to life. Through the use of light scraping and brushing techniques, our designers have created a distinctive look, enhanced by a darker base layer for a rich and luxurious feel.

The original wood was carefully lime-treated to highlight its beautiful flowery grain and linear patterns and hand-etched to replicate the wood grain in the natural material. Available in a 56" x 9" plank and a large format 28" x 4.5" herringbone to showcase the elegance of the design.











~





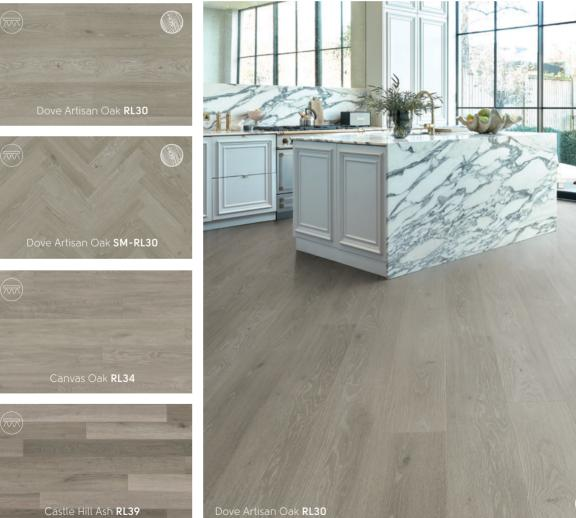






















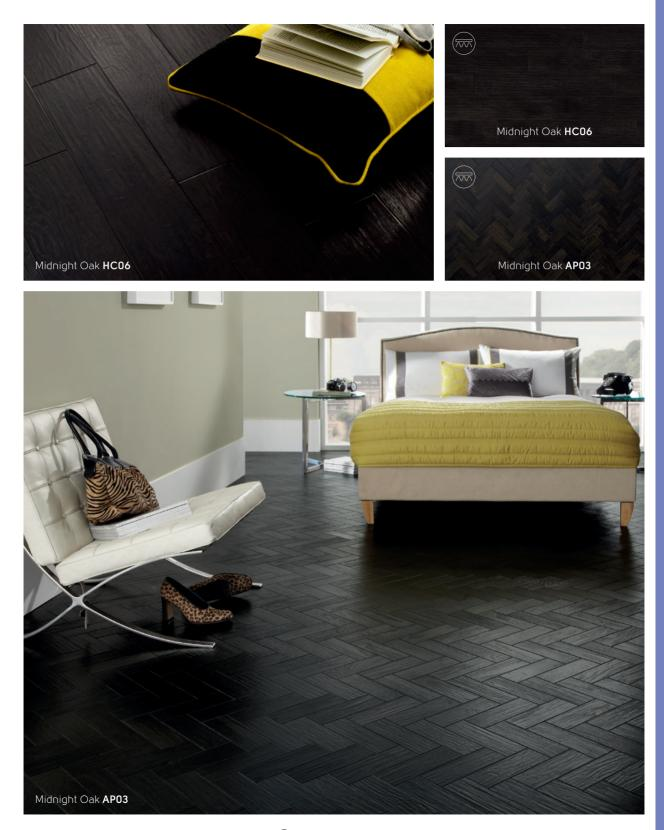
















Detailed grain texture

Taking inspiration from many wood species found around the world, our Van Gogh range offers a wide range of designs to choose from. With products inspired by European oaks to reclaimed, salvaged timbers, there is a design to suit both contemporary and rustic interiors alike.

Every Van Gogh plank has a detailed wood grain texture, enhancing the colour and pattern of the product. The larger plank sizes complement these tactile surfaces to create the look and feel of a true timber floor.

Featuring muted tones of White Washed Oak with its subtle graining detail, to the cool grey tones of Nimbus Oak, you will find a product to match your contemporary interiors, while our salvaged redwood and barnwood designs offer a backdrop ideal for a modern rustic finish.

Offering a flexible mix of gluedown and rigid core formats in both full-sized planks and modern herringbone, this collection is ideal for home decorators looking to create stylish interiors with a sense of flow over different subfloor conditions, including uneven or drying floors or where sound transmission from rooms above is a consideration.






























A selection of our Van Gogh designs have been finished with a handcrafted emboss, accentuating the natural look and feel of the wood that inspired it. Look out for our natural wood grain icon to see which of our designs benefit from this natural finish.

Neutral Brushed Oak SM-VGW126T











Designtip

look. Use the large format plank to create a areas for a subtle zoning effect.







RA



Our


































Our Inspiration






Aviemore Oak VGW8242









Nimbus Oak VGW125T









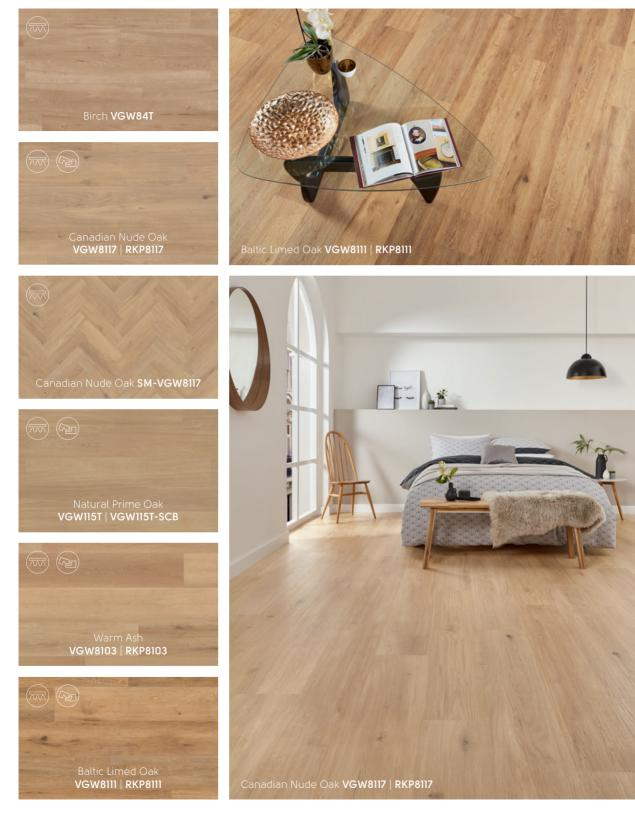


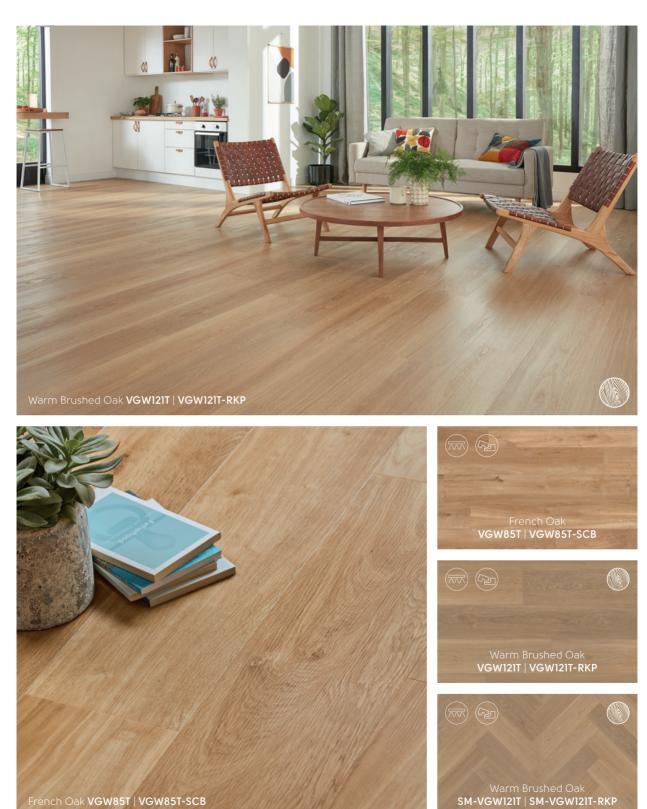






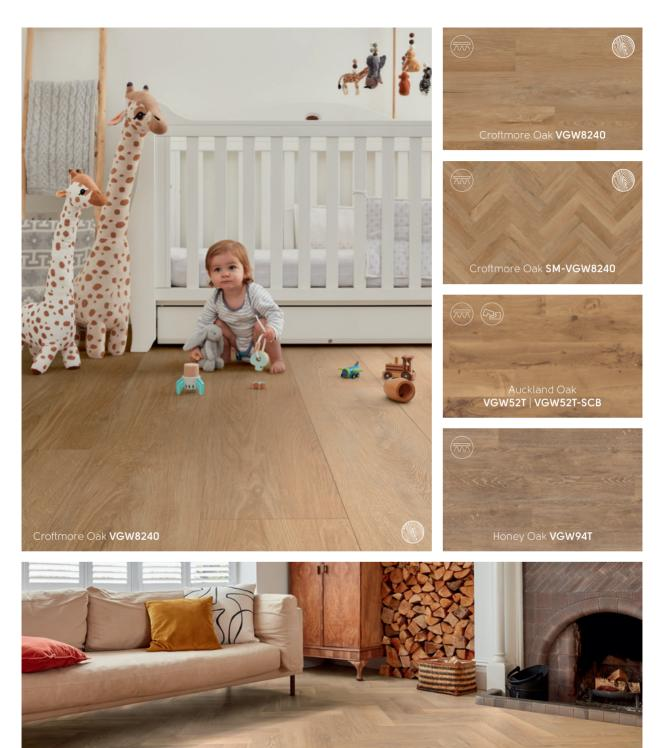







French Oak VGW85T | VGW85T-SCB

















R





















🛞 = natural wood grain emboss

Our Inspiration


The marvellous rusticity and rotary saw markings of this create an unmistakably unique floor with unlimited potential. The heavy tonal shifts within this product, created by an elongated enhanced by layers of natural, hand-applied finishing oils. These oils strengthen the underlying brunette tones that allow the to become more pronounced. The final bright sandy colours, deep browns, blue hues and dark greys beautifully illuminate these expressive grain structures in





Salvaged Barnwood VGW123T | VGW123T-RKP










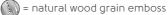


7





 \overline{m}





Accessible style

Our popular Knight Tile collection is our most affordable range, offering versatility to home decorators. Taking inspiration from a variety of oaks, driftwoods and pines, the full collection gives a wide variety of choice for every interior.

This collection covers a range of finishes, including rustic, lime washed and painted looks in both traditional and herringbone plank sizes, all finished with a light surface texture. From the pale tones of Washed Scandi Pine to the deep, brown hues of Aged Oak, there is a design and colourway suited for contemporary to rustic interiors.

Offering a flexible mix of gluedown and rigid core formats in both full-sized planks and modern herringbone, this collection is ideal for home decorators looking to create stylish interiors with a sense of flow over different subfloor conditions, including uneven or drying floors or where sound transmission from rooms above is a consideration.

Featured product: Grey Limed Oak SM-KP138 with Quadrant border



















R










5



Grey Scandi Pine KP131





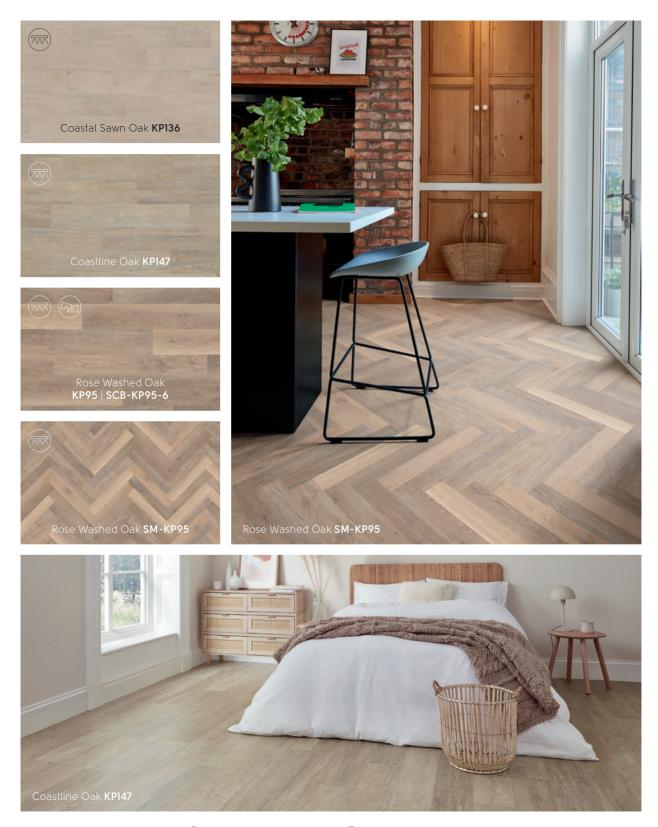










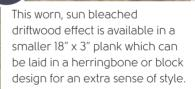




Modern


elassic

"By combining classic touches with practical materials and pops of vivid colour, we have transformed our house into a contemporary, family-friendly home," shares Hannah.









The second secon
















4

Many of our Knight Tile designs are available in a rigid core, clicklocking, fitting format. Ideal for installing over most existing hard floors with added acoustic benefits.

Grey Limed Oak KP138 | SCB-KP138-6

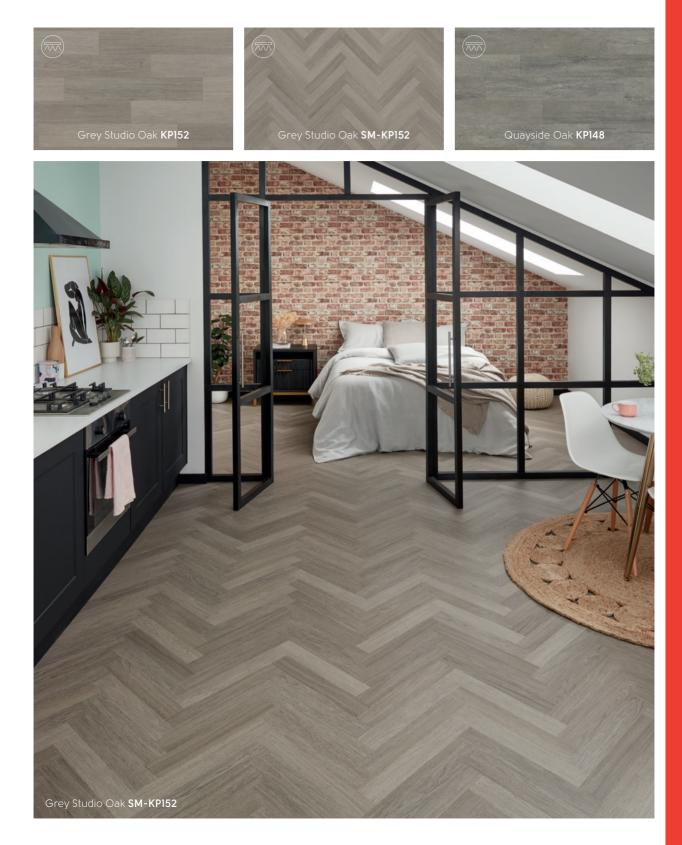



Designtip

Create impact across a room using the full sized planks of our Knight Tile range to create a timeless herringbone design, ideal for contemporary and classic interiors alike.

Urban Spotted Gum KP141

















Our Inspiration

detail. The variation in tone, planks, the colour variation gives options for a variety of colourways, Washed, Natural

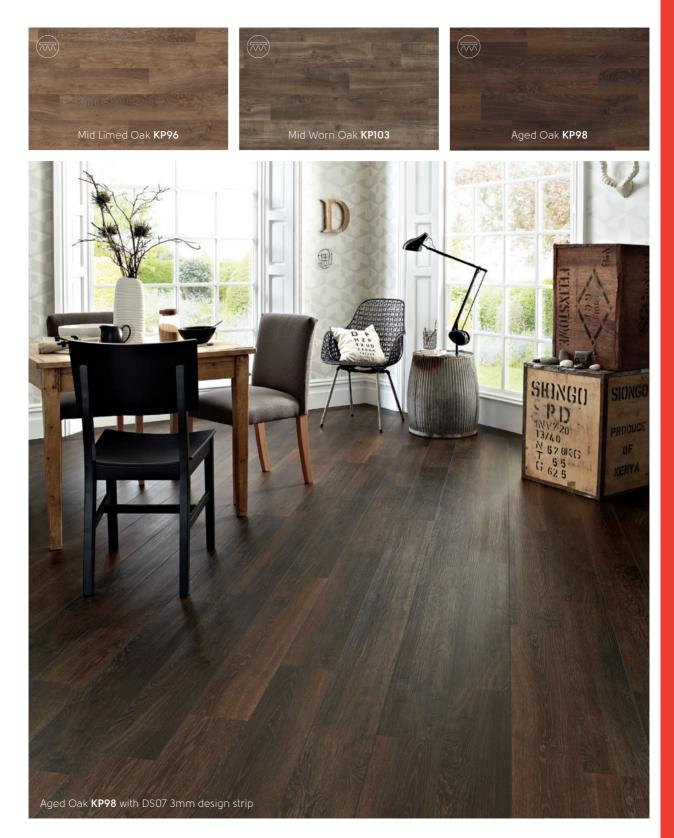


KP146 | SCB-KP146-6











ortlessly stylish

Each stone design in our Art Select collection has been carefully selected to bring a touch of nature's beauty into your space.

Our designers have replicated the natural embossing of the original material, creating a sleek, consistent finish that enhances practicality and offers comfort with every step. These highly realistic textured surfaces are combined with deep bevelled edges and large tile sizes, resulting in a collection that is beautiful and versatile. Featuring designs inspired by onyx, with its striking veining and translucent quality; quartzite, known for its unique textures, and the earthy and organic tones of Ceppo di Gré offering a high end terrazzo look.

Whether you choose a single stone or mix and match for a bespoke look, our Art Select stone collection is sure to elevate your space with timeless charm, elegance and luxury.





















Our Inspiration

Calacatta Borghini Marble is the most sought-after marble variety, extracted from one of the oldest quarries in the Apuan Alps of Italy. It is very precious and in limited supply making it worth thousands of pounds per slab and unattainable to the average consumer.

Our designers were fortunate to source a slab of this rare material, most commonly used for countertops and wall cladding, and have delicately worked with the design to create a stunning floor tile with prominent grey and gold veining, as found in the original. The design makes a statement that can be accentuated or neutralised within the interior space, bringing sophistication and elegance to any room.

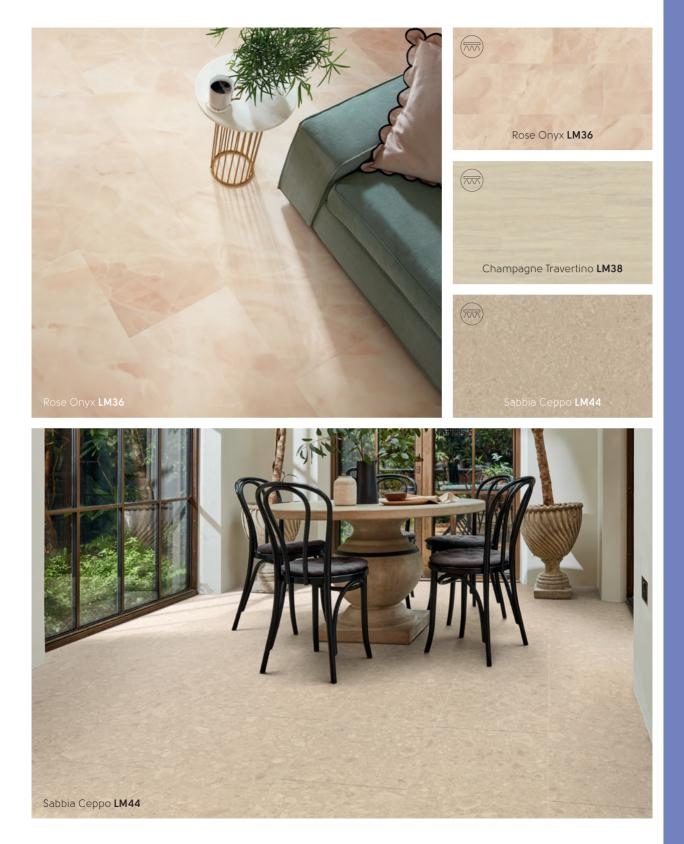



Pearl Onyx **LM35**



















All products in our Art Select range feature a deep bevelled edge. Lay side by side to showcase the intricate details and high-quality craftsmanship, or accentuate each tile by combining with a complementary design strip.

Caliza Classico LM39





















Our Inspiration

Originally quarried in 19th century Italy, this bluey-grey ornamental stone was only sold locally for houses. "Ceppo" translates to 'rock with pebbles', the main aesthetic feature of this design which forms naturally from a mixture of fragmented stones, leaning to the very high end of beautiful and highly aspirational terrazzo styles.

Modern architects have recognised its appeal and versatility and it is now seen as a modern material for interiors. Our designers have skillfully crafted three contemporary colour ways of this distinctive source material - Brezza, Sabbia and Naturale offering a neutral, warm or cool option for any interior.


















= available in gluedown | (2) = available in rigid core





Clean & contemporary

Our Van Gogh collection offers a wide range of designs for home decorators. Taking inspiration from a variety of natural stones, slates and marbles the full collection gives a wide variety of choice for every interior. From the clean white tones of classic Calacatta marble, to rich, dark contemporary Italian slates, there is a design suited to every home.

Offering designs in a mix of gluedown and rigid core formats, this collection is ideal for home decorators looking to create stylish interiors with a sense of flow over different subfloor conditions, including uneven or drying floors or where sound transmission from rooms above is a consideration.




















**







97



Bianco Breccia Marble VGT3021






Our Inspiration

Breccia, rubble in English, gets its name due to tiny bits of rocks that become embedded in the marble as it forms. Found in several regions of the world, our designers were inspired by original Italian breccia. When quarried, the resulting slabs feature an array of different fragments that have been forced together over time to create one solid rock.

Available in large 18" x 36" tiles to show off the natural variation of the product, our designers have then introduced different colours that are ideal for modern homes.



















Our Inspiration

Slate continues to be a popular look in flooring and with our Italian Slates, our designers wanted to introduce a subtle variation to this known classic. The directional markings within the tiles are vertical rather than horizontal and tiny flecks of tonal colour add depth and interest to the design. A smooth surface finish allows the colour and design to attract all the focus. Offered in charcoal, grey, beige and off-white colourways, there's a tile here for every space.





















M



Versatility & style

Our popular Knight Tile collection is our most affordable range, offering versatility to home decorators.

Taking inspiration from a variety of natural stones, slates and marbles the full collection gives a wide variety of choice for every interior. From the classic pale tones of Glacial Marble to the contemporary Grey Riven Slate, there is a design suited to every home.

Offering a flexible mix of gluedown and rigid core formats, this collection is ideal for home decorators looking to create stylish interiors with a sense of flow over different subfloor conditions, including uneven or drying floors or where sound transmission from rooms above is a consideration.

Featured product: Basel Stone ST23 with DS10 3mm design strip



















X


w



Glacial Marble SM-ST27

Our Inspiration





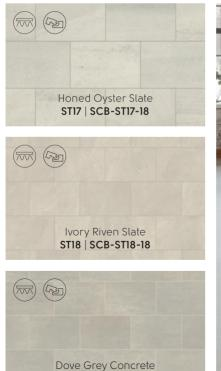




Designtip


Many of our Knight Tile designs have matching decorative borders, perfect for finishing your floor around the edge of the room. See page 150 for the full range available.

Honed Oyster Slate ST17 with DS12 3mm design strip and Windsor border



ST21 | SCB-ST21-18

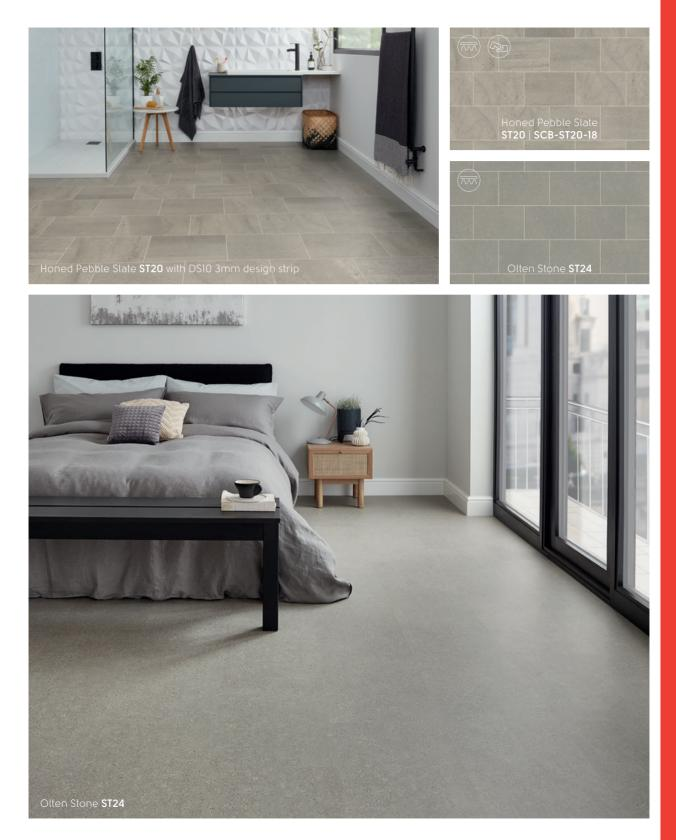
<image>







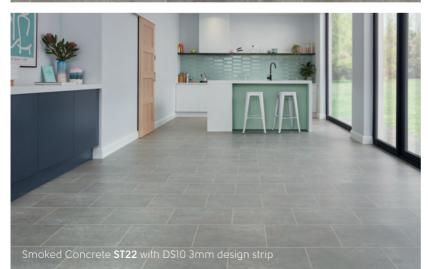












Our Inspiration

have taken inspiration from

















Our rectangular tiles can be laid in many different ways to add interest to your room. This grid pattern offers a more contemporary feel.

Black Riven Slate ST15 with DS12 3mm design strip





Geometric impact

Kaleidoscope is a unique collection of wood and stone colours available in different geometric designs including Cubix, Pennon and Apex. Our Kaleidoscope collection can help you achieve 3D impact, movement and visual contrast in your home.

Each piece of your geometric floor has been cleverly cut from our authentic wood and stone designs, with popular colourways from our Art Select, Van Gogh and Knight Tile ranges, to form shapes.






















Apex KAL06





115













Our Inspiration

creative design is available in two subtle yet striking colourways,







IV T VIL T AN IP.S










119









Å




Victorian grandeur

The Heritage Collection features a range of exquisite designs inspired by the architectural tiled floors of grand Victorian and Regency villas and townhouses.

Each design has been created to give the opulent look of classic geometric tiles. From striking monochrome designs to beautifully blended traditional patterns, the collection reflects both the classic elegance of historic homes and the boldness of contemporary trends.

Ideal for recreating the original character of period interiors or for a contemporary statement look, the heritage look, the Heritage Collection features a tasteful mix of shades that can be used to create a totally individual look.

Presenting a range of 12 colours, from timeless terracotta, crimson and gold to contemporary dove grey, taupe and baby blue, the Heritage Collection features square, triangle and octagonal tiles, available in all 12 shades, which can be mixed and matched in any combination to create a truly individual floor.



R



Our Inspiration



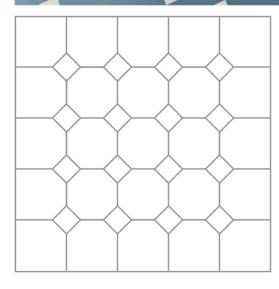
aph



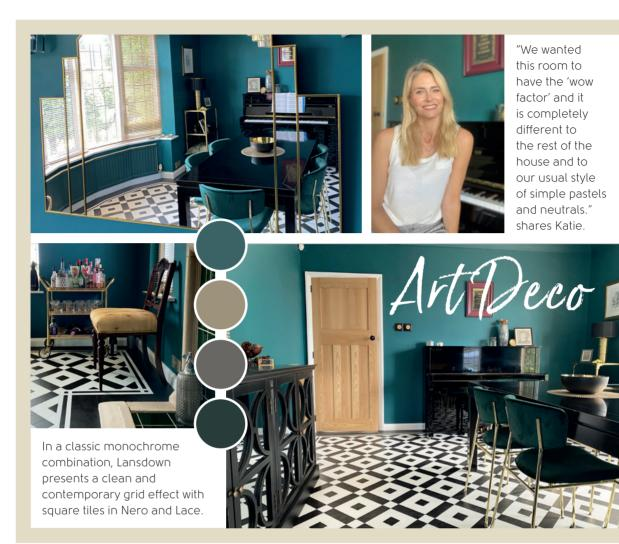
All our Heritage Collection designs have complementary borders to add that perfect finishing touch to your room.


2222222

Montpellier MONT-06





















We offer natural wood and stone-inspired designs featuring all the intricate details and unique characteristics you'd expect to see in traditional flooring. Carefully designed for authenticity, colours are defined with variable shades and tones, just as they are in natural materials. We have an extensive collection of designs, from soft light to darker tones, paired with attractive emboss detailing, there's sure to be a design to define your living space.

Art Select Wood





Limed Linen Oak **RL47***


1219mm x 178mm (48" x 7")







Tweed Oak RL37



Thickness:

Bevel:

Wear layer: 0.7mm

3.0mm

Standard

Merino Oak RL36



* Please note: as a feature of the design, these products incorporate a high colour variation between individual planks



(🛲) = available in gluedown | (🖅) = available in rigid core

3.0mm

Standard

Thickness:

Bevel:

Wear layer: 0.7mm

Art Select Wood

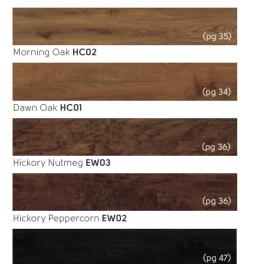
228mm x 76mm (9" x 3")

(pg 38)	(pg 32)	(pg 35)
Salon Oak AP08	Spring Oak AP01	Morning Oak AP06
(pg 45)	(pg 34)	(pg 36)
Storm Oak AP07	Dawn Oak AP02	Spanish Cherry AP05
(pg 47) Midnight Oak AP03		

457mm x 76mm (18" x 3")

(pg 41)	(pg 28)
Clay Artisan Oak SM-RL29	Mountain Oak SM-RL22
(pg 42)	(pg 30)
Glacier Oak SM-RL21	Savannah Oak SM-RL23
(pg 43)	(pg 31)
(pg 43) Dove Artisan Oak SM-RL30	(pg 31) Golden Artisan Oak SM-RL31

915mm x 152mm (36" x 6")



711mm x 114mm (28" x 4.5")



Midnight Oak HC06

114mm, 152mm and 228mm (4.5", 6" and 9") widths and various lengths



114mm x 114mm / 305mm x 76mm (4 1/2" x 4 1/2" / 12" x 3")



Storm Oak SBW-RL12



Spring Oak SBW-RL01



Dawn Oak SBW-HC01



Art Select Wood

1422mm x 228mm (56" x 9")

1422mm x 228mm (56° x 9°)			
The State of the State	(pg 41)	No Statistics	(pg 29)
Clay Artisan Oak RL29		Pale Artisan Oak RL32	
and a some series	State of	and the second second	
	(pg 42)		(pg 28)
Glacier Oak RL21		Mountain Oak RL22	
		and the second	
	(pg 41)	and the second second	(pg 31)
Basque Oak RL26		Golden Artisan Oak RL31	
		and a state of the	
	(pg 43)		(pg 30)
Dove Artisan Oak RL30		Savannah Oak RL23	
	(pg 44)	The second s	(pg 28)
Bellota Oak RL27		Dune Oak RL24	
	(pg 46)		(pg 30)
Grey Artisan Oak RL33		Prairie Oak RL20	
			-
	(pg 40)		(pg 37)
Serrano Oak RL28		Reclaimed Chestnut EW21 *	

* Please note: as a feature of the design, these products incorporate a high colour variation between individual planks





Thickness:

Bevel:

Wear layer: 0.7mm

3.0mm

Standard

7




Art Select Stone



457mm x 610mm (18" x 24")



Brenner Quartzite LM47



Verona Quartzite LM48

(pg 92) Lago Quartzite LM49

Cambric Stone LM46







Canberra Slate LM06



Melbourne Slate LM05

457mm x 457mm (18" x 18")



Doric Marble LM32



Ionic Marble LM30



Lago Quartzite LM49 with DS12 3mm design strip







457mm x 914mm (18" x 36")



Pearl Onyx LM35



Rose Onyx LM36



Pavimento Bianco LM42



Brezza Ceppo LM43



Black Onyx LM34



Calacatta d'Oro LM33



Silk Travertino LM37



Caliza Classico LM39



Sabbia Ceppo **LM44**




Champagne Travertino LM38



Pavimento Crema LM40



Pavimento Grigio LM41



 $\overline{}$

Naturale Ceppo LM45

Van Gogh Van Gogh Wood

1219mm x 178mm ((48″	Х	7")
------------------	------	---	-----

	(pg 50)	
Silver Farmhouse Oak VGW137T		Natural Prime Oak VGW115T
Carlon Carlo	(pg 50)	The second second second
Blush Oak VGW107T	(pg 00)	Birch VGW84T
	(pg 50)	
Light Country Oak VGW139T	(pg 50)	French Oak VGW85T
Martin den - Martin	(5/)	
Light Distressed Oak VGW111T	(pg 56)	Honey Oak VGW94T
		A HARA THE LARPING WE WILL
White Washed Oak VGW80T	(pg 50)	Natural School Cedar VGW142T
		the second second
Blond Farmhouse Oak VGW136T	(pg 54)	Auckland Oak VGW52T
Cool Grey Oak VGW113T	(pg 57)	Hessian Oak VGW93T
Greige Oak VGW110T	(pg 58)	Classic Oak VGW86T
the second second	-	- MERC
Aged Redwood VGW100T*	(pg 57)	Wellington Oak VGW53T
	2	家にあるためで、
Distressed Oak VGW82T	(pg 59)	Smoked School Cedar VGW138T
and the second se		
Misty Grey Oak VGW112T	(pg 59)	Smoked Oak VGW70T
	C.	
Country Oak VGW81T	(pg 54)	Charred Oak VGW102T *
The second second		
Frosted Birch VGW83T	(pg 60)	Walnut VGW87T
Reclaimed Redwood VGW99T *	(pg 61)	Ebony VGW89T

Thickness: 3.0mm Wear layer: 0.55mm Bevel: Micro
711mm x 178mm (28" x 7")
(pg 52) Texas White Ash SM-VGW8105
(pg 51) Neutral Brushed Oak SM-VGW126T
(pg 53) Grey Brushed Oak SM-VGW120T
(pg 56)
Texas Grey Ash SM-VGW8239 (pg 55)
Canadian Urban Oak SM-VGW8116 (pg 63)
Warm Brushed Oak SM-VGW121T (pg 65)
Golden Brushed Oak SM-VGW122T (pg 68)
Salvaged Barnwood SM-VGW123T
457mm x 114mm (18" x 4.5") (pg 62)
Canadian Nude Oak SM-VGW8117 (pg 64)
Croftmore Oak SM-VGW8240 (pg 66) Glenmore Oak SM-VGW8237
(pg 55) Hayfield Oak SM-VGW8241
(pg 58) Aviemore Oak SM-VGW8242
(pg 69) Antique French Oak SM-VGW8110

* Please note: as a feature of the design, these products incorporate a high colour variation between individual planks

(pg 67)

(pg 64)

(pg 61)

(pg 67)

(pg 69)

(pg 68)

(pg 69)

3.0mm

Micro

Thickness:

Bevel:

Wear layer: 0.55mm






-



Croftmore Oak VGW8240





(pg 68)



Antique French Oak VGW8110

Baltic Mistral Oak VGW8112

Van Gogh Wood

708mm x 177mm 1420mm x 225mm (56" x 9") (28" x 7") Texas White Ash RKP8105 Warm Ash RKP8103 Texas White Ash SM-VGW8105-RKP and a -(pg 55) Canadian Urban Oak RKP8116 Canadian Nude Oak RKP8117 Grev Brushed Oak SM-VGW120T-RKP Grey Brushed Oak VGW120T-RKP Baltic Limed Oak **RKP8111** Canadian Urban Oak SM-VGW8116-RKP (pg 60) Baltic Washed Oak **RKP8101** English Character Oak **RKP8115** Warm Brushed Oak SM-VGW121T-RKP Warm Brushed Oak VGW121T-RKP Washed Grey Ash RKP8104 Golden Brushed Oak SM-VGW122T-RKP (pg 61) (pg 65) Baltic Mistral Oak RKP8112 Golden Brushed Oak VGW122T-RKP (pg 68) Salvaged Barnwood SM-VGW123T-RKP (pg 60) (pg 68) Smoked Butternut RKP8107 Salvaged Barnwood VGW123T-RKP (pg 69) Antique French Oak **RKP8110** Thickness: 5.5mm Wear layer: 0.55mm Bevel: Micro 1220mm x 180mm (48" x 7") Blush Oak VGW107T-SCB Misty Grey Oak VGW112T-SCB French Oak VGW85T-SCB (pg 67) Light Distressed Oak VGW111T-SCB Classic Oak VGW86T-SCB Country Oak VGW81T-SCB si. (pg 64) Light Country Oak VGW139T-SCB Distressed Oak VGW82T-SCB Auckland Oak VGW52T-SCB

Greige Oak VGW110T-SCB

Natural Prime Oak VGW115T-SCB

Thickness:

Bevel:

Wear layer: 0.55mm

6.5mm

Micro



Van Gogh Stone

457mm x 610mm (18" x 24")




Palazzo Marble VGT2413



Cotswold Stone VGT2405



Roman Slate VGT2422



Urban Grey VGT2402





Metro Grey VGT2403




Pebble Grey VGT2410



Volcanic Black VGT2406




Dove Castello Marble VGT2418



Grey Castello Marble VGT2417



Tuscan Slate VGT2421



Milanese Slate VGT2420



Thickness:

Bevel:

Wear layer: 0.55mm


3.0mm

Micro

Frosted Stone VGT2401



Bronze Castello Marble VGT2416



Graphite Castello Marble VGT2419

178mm x 711mm (7" x 28")



Palazzo Marble SM-VGT2413



141

Van Gogh Stone



Thickness:3.0mmWear layer:0.55mmBevel:Micro

457mm x 914mm (18" x 36")



Bianco Breccia Marble VGT3021



Tortora Breccia Marble VGT3018



Luna Breccia Marble VGT3020



Grigio Breccia Marble VGT3019

Van Gogh Stone

457mm x 600mm (18" x 24")



Frosted Stone RKT2401



Cotswold Stone **RKT2405**



Metro Grey RKT2403



Thickness: 6.5mm Wear layer: 0.55mm

Micro

Bevel:

Urban Grey RKT2402




Volcanic Black RKT2406



Knight Tile Wood

915mm x 152mm (36" x 6")

	(pg 72)	The second se	(pg 73)	d an est
Washed Scandi Pine KP132		Nordic Limed Oak KP153		Natural SI
and the second sec			1	100 M
	(pg 72)	CALIFORNIA CONTRACTOR	(pg 73)	Win Bar
White Painted Oak KP105		Dutch Limed Oak KP154		Pale Lime
		the second second	T	
	(pg 72)	And a first state of the second state of the s	(pg 74)	- Contraction
Grey Scandi Pine KP131		Coastline Oak KP147		Traditiona
		The second second		
	(pg 77)		(pg 74)	
Grey Limed Oak KP138		Coastal Sawn Oak KP136		Honey Lin
	(70)	March Street and	(74)	
Grey Studio Oak KP152	(pg 79)	Rose Washed Oak KP95	(pg 74)	Classic Lir
	And the second	Kose Washed Oak Ki 75		Clussic Ell
	(pg 79)		(pg 76)	
Quayside Oak KP148		Washed Character Oak KP144	4-37	Mid Limea
and the second se		The second of th		A CALCON
the state of the	(pg 78)	st a lite	(pg 75)	
Light Worn Oak KP104		Lime Washed Oak KP99		Mid Worn
Silling and the second		the second second		
	(pg 78)	The second second second	(pg 80)	
Urban Spotted Gum KP141		Natural Character Oak KP145		Aged Oak
457mm v 76mm (18" v 3")				



Thickness:

Bevel:

Wear layer: 0.3mm

2.0mm

No

imed Oak **KP97**

	(pg 83)
Mid Limed Oak KP96	

(pg 83) n Oak **KP103**

	(pg 83)
A and Only KD08	

ak **KP98**

457mm x 76mm (18" x 3")

(pg 72)	(pg 73)
Washed Scandi Pine SM-KP132	Dutch Limed Oak SM-KP154
(pg 77)	(pg 74)
Grey Limed Oak SM-KP138	Rose Washed Oak SM-KP95
(pg 79)	(pg 76)
Grey Studio Oak SM-KP152	Washed Character Oak SM-KP144
(pg 75)	
Lime Washed Oak SM-KP99	

Pale Limed Oak SM-KP94

Traditional Character Oak SM-KP146

SM-KP155

Honey Limed Oak

2.0mm

No

Thickness:


Bevel:

Wear layer: 0.3mm




305mm x 457mm (12" x 18")





Glacial Marble ST27



Honed Oyster Slate ST17



Ivory Riven Slate ST18



Natural Stone ST29



Dove Grey Concrete ST21



Lucerne Stone **ST25**



Honed Pebble Slate **ST20**



Portland Stone ST13



Bath Stone **ST12**



Olten Stone **ST24**



Smoked Concrete ST22



Grey Riven Slate ST16



Basel Stone ST23



Cumbrian Stone ST14



Honed Charcoal Slate ST19



Black Riven Slate ST15

76mm x 457mm (3" x 18")

(pg 106)

Glacial Marble SM-ST27

(pg 111)

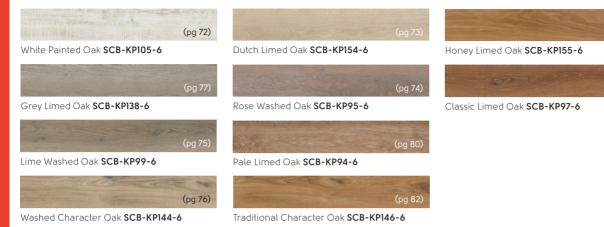
Midnight Marble SM-ST28



Knight Tile Wood

914mm x 150mm (36" x 6")









Thickness: 4.5mm Wear layer: 0.3mm Bevel: No

(pg 81)

305mm x 457mm (12" x 18")





SCB-ST18-18



Dove Grey Concrete SCB-ST21-18





Honed Pebble Slate SCB-ST20-18



Portland Stone SCB-ST13-18



Smoked Concrete SCB-ST22-18



Grey Riven Slate SCB-ST16-18




Cumbrian Stone SCB-STI4-18



Honed Charcoal Slate SCB-ST19-18






Please refer to page 10 & 11 for more information on formats




146

Kaleidoscope






Apex KALO6



Cubix KALO2



Hexa KALO8




Woven KAL12




Casablanca SP219




Apex KAL07



Cubix KALO3



Hexa KALO9



Woven KALII




Marrakesh SP220






Apex KAL14




Cubix KAL13




Pennon KALO4



Pyramid KALO1



Tripoint KAL10



Half Pennon KAL05



Heritage Collection



Montpellier MONT-01




Montpellier MONT-05



Clifton CLIF-01




Lansdown LANS-01



Mayfair MAYF-01



Montpellier MONT-02




Montpellier MONT-06



Clifton CLIF-02



Lansdown LANS-02



Mayfair MAYF-02



Montpellier MONT-03



Montpellier MONT-07



Clifton CLIF-03



Lansdown LANS-03







Clifton CLIF-04



12

Lansdown LANS-04




Accessories and design elements

~

We offer a range of design extras to help you personalise your gluedown floor. Throughout this brochure you will find examples of ways to use design strips, borders and features, to help create your own unique space.

Decorative borders



*Kaleidoscope only product





Border		US	e with	made up of	width
Quadrant			RL20	RL20	2″
Quadrant			RL21	RL21	2″
Quadrant			RL22	RL22	2″
Quadrant			RL23	RL23	2″
Quadrant			КР94	KP94	2″
Quadrant			KP138	KP138	2″
Quadrant			KP153	KP153	2″
Quadrant			KP154	KP154	2″
Quadrant			KP155	KP155	2″
Tramline			ST27	ST27/SM-ST28	-]″
			SM-ST27	ST27/SM-ST28	
Tramline	THE A DEPARTURE (SAME TO DE		SM-ST28	ST27/SM-ST28]″
Windsor			ST15	ST15/DS12	2″
Windsor			ST16	STI6/DSI2	2"
Windsor			ST17	STI7/DSI2	2″
			ST15	STI5/STI7/STI9/DSI2	2″
Windsor			ST17	ST15/ST17/ST19/DS12	2″
			ST19	ST15/ST17/ST19/DS12	2″

1

Design strips







153

HT.

Scotia & skirting

Scotia	Compatible with Van Gogh			
SCO-VGW52T	Auckland Oak			
SCO-VGW81T	Country Oak			
SCO-VGW82T	Distressed Oak			
SCO-VGW85T	French Oak	The second second		
SCO-VGW86T	Classic Oak			
SCO-VGW107T	Blush Oak			
SCO-VGW110T	Greige Oak			
SCO-VGW111T	Light Distressed Oak	T-1		
SCO-VGW112T	Misty Grey Oak			
SCO-VGW115T	Natural Prime Oak			
SCO-VGW120T	Grey Brushed Oak	TARLEA TRADI		
SCO-VGW121T	Warm Brushed Oak			
SCO-VGW122T	Golden Brushed Oak			
SCO-VGW123T	Salvaged Barnwood			
SCO-VGW139T	Light Country Oak			
SCO-RKP8101	Baltic Washed Oak			
SCO-RKP8103	Warm Ash			
SCO-RKP8104	Washed Grey Ash			
SCO-RKP8105	Texas White Ash			
SCO-RKP8107	Smoked Butternut			
SCO-RKP8110	Antique French Oak			
SCO-RKP8111	Baltic Limed Oak	的意义。他们认识		
SCO-RKP8112	Baltic Mistral Oak			
SCO-RKP8115	English Character Oak	Reliever was		
SCO-RKP8116	Canadian Urban Oak			
SCO-RKP8117	Canadian Nude Oak			
SCO-RKT2401	Frosted Stone			
SCO-RKT2402	Urban Grey			
SCO-RKT2403	Metro Grey			
SCO-RKT2405	Cotswold Stone			
SCO-RKT2406	Volcanic Black			
SCO-WHITE	White			

Scotia	Compatible with Knight Tile			
SCO-KP94	Pale Limed Oak	Inter of the set		
SCO-KP95	Rose Washed Oak			
SCO-KP97	Classic Limed Oak			
SCO-KP99	Lime Washed Oak			
SCO-KP105	White Painted Oak	Adde		
SCO-KP138	Grey Limed Oak			
SCO-KP144	Washed Character Oak			
SCO-KP146	Traditional Character Oak			
SCO-KP154	Dutch Limed Oak			
SCO-KP155	Honey Limed Oak	11111 B 18 1		
SCO-ST13	Portland Stone			
SCO-ST14	Cumbrian Stone	and the second		
SCO-ST16	Grey Riven Slate			
SCO-ST17	Honed Oyster Slate			
SCO-ST18	Ivory Riven Slate			
SCO-ST19	Honed Charcoal Slate			
SCO-ST20	Honed Pebble Slate			
SCO-ST21	Dove Grey Concrete			
SCO-ST22	Smoked Concrete	tan de allema		
SCO-ST26	Frosted Marble			
SCO-WHITE	White			

Skirting board

Compatible with all ranges

SK100-White White





Your guarantee

All Karndean floors come with a lifetime guarantee giving you peace of mind that it will last for years to come.

If you purchased your Karndean Designflooring through a Karndean Retail Partner your guarantee will have the added benefit of it being transferable. This means that if you sell your house within your guarantee period, you can pass the guarantee on to the new owners.



Your Floor Care Kit

Regular cleaning with a pH neutral cleaner such as Karndean Clean will help keep your floor at its best.

Over time you may want to treat your floor to some extra care.

We recommend every six to twelve months, depending on wear, that you strip and refresh your floor using Karndean Remove and Karndean Refresh, to further enhance its look and durability.



Caring for your floor

Karndean Designflooring is hardwearing and easy to look after. Our K-Guard+[®] surface treatment helps protect against everyday wear, spills and scuffs. This makes it easier to maintain, giving you peace of mind that your Karndean floor will look great for years to come.

We have a dedicated section on the website with videos which explain how best to look after your Karndean floor and covers lots of frequently asked questions from our customers.

Visit www.karndean.com/cleaning for more information.

Karndean Designflooring

Karndean Designflooring

Visit our website to order samples or to find your local retailer: **karndean.com**

Tel: 01386 820200 Email: info@karndean.co.uk

Keep up-to-date with us:

🛑 📔 Like us on Face

 \mathcal{O}

Contractor and the state of the state of the state

) Follow our boards on Pinterest KarndeanUK

(🖸) Follow us on Instagram Karndean_UK

Colour and Pattern Reproduction

We are careful to make sure our brochures are accurate and printed to very high standards, but photography and printing cannot always create a perfect representation of our products. For this reason we strongly recommend that you look at a sample of any product you are considering before placing your order. All of our products are inspired by things we have seen in the natural world. Just as variation in colour and detail is part of the unique beauty of natural materials, it is also a feature of many of our designs. This means that with some of our products you will see natural variation when your floor is laid.

This page: Pale Artisan Oak RL32 | Front cover: Basque Oak SM-RL26

