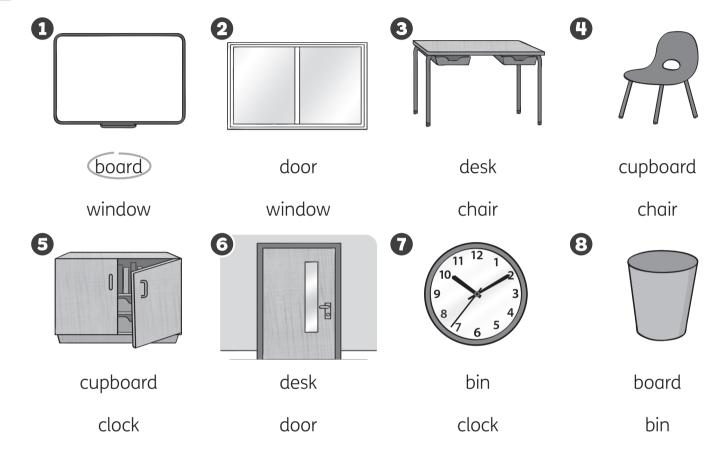

At school Lesson 1 Words

Read and circle.



Write.



1

3 Write the letters. Then tick ✓ or cross 🗴.

а	b	С	d	е	f	g	h	i	j	k	l	m
1	2	3	4	5	6	7	8	9	10	11	12	13
n	O	р	q	r	S	t	u	v	W	X	У	z
14	15	16	17	18	19	20	21	22	23	24	25	26

1 <u>b</u> <u>o</u> <u>a</u> <u>r</u> <u>d</u> 2 15 1 18 4









5 ____ 9 14







- 4 Read and number.
 - **a** Show me the door.

c Show me the bin.



b Show me the cupboard.



d Show me the desk.

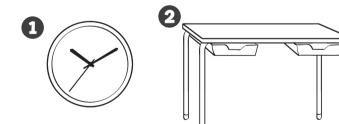


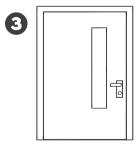
e Show me the clock.



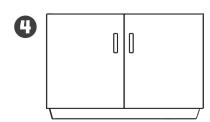
f Show me the window.



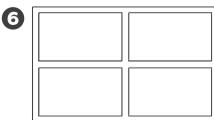












Lesson 2 Grammar

Order the words. Then look and write the letter.

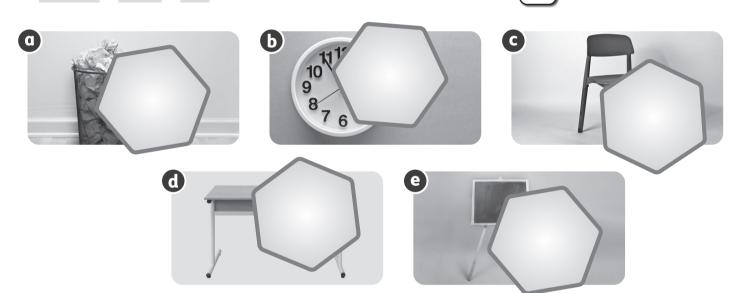
It's a board. It's board.

bin. It's а

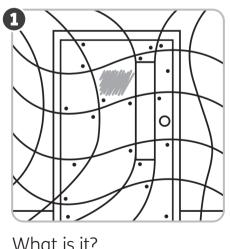
chair. It's

clock. а It's

desk. It's а

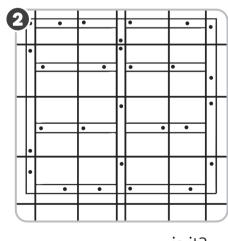


Colour and write.



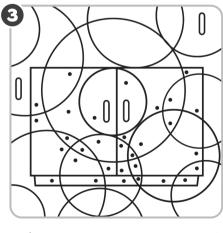
What is it?

It's a _____



is it?

It's a ______.




What ____

3 Read and number.

What is it?

- 1 It's a door.
- 2 It's a cupboard.
- **3** It's a bin.
- 4 It's a window.
- **5** It's a board.
- **6** It's a desk.
- 7 It's a chair.
- 8 It's a clock.




Write.




What is it?

It's a chair.





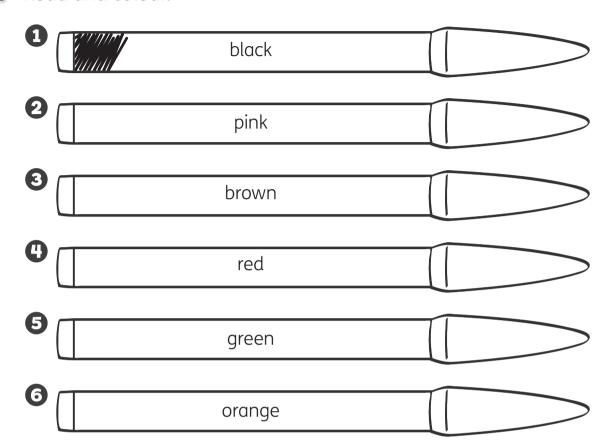




1

Lesson 3 Words and Grammar

1 Read and colour.



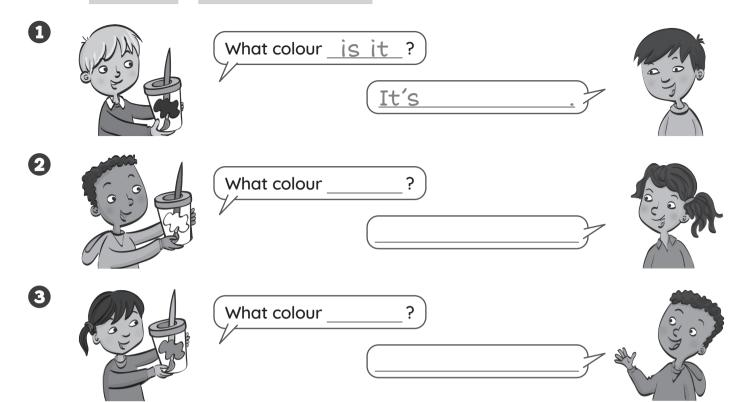
2 Choose colours. Then colour and write.

blue yellow grey purple white green


14325

Number one = grey





Choose colours. Then colour and write.



1	. What colour is the door?	It's white.
2	! What colour is the clock?	
3	is the bin?	
4	is the chair?	
5	?	
6	?	

- Look at the pictures. What classroom objects can you see?
- **2** Read the story.


Let's paint!





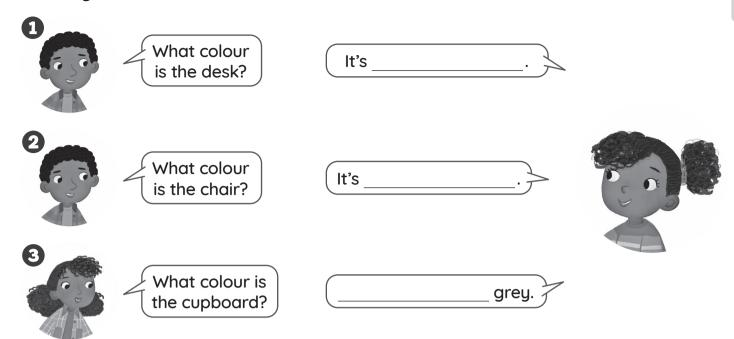









Read again and write.



Write the letter.




5 Circle, tick ✓ and colour.




Reading

1 Write. classroom <u>playground</u> student teacher



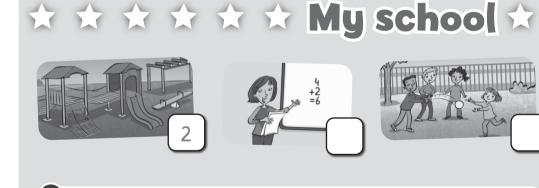


playground





2 Look, read and number.





- This is my classroom. Look! A window, a door, chairs and desks. The cupboard is grey and the door is white.
- This is the playground.
- **3** Look! Four students.
- This is my teacher.

Writing



1 This is my classroom.

- 4
- 2 A window, a door, chairs and desks.
- \bigcup

3 Look! Four students.

- \sqcup
- **4** This is my teacher, Mrs Brown.

Write your ideas.

My classroom

Classroom object	Colour
door	
desk	
chair	
window	

5 Read. Then write for you and draw.

This is my classroom.


This is the door. It's blue.

This is the desk. It's brown.


This is the chair. It's red.

This is the window. It's white.

This is



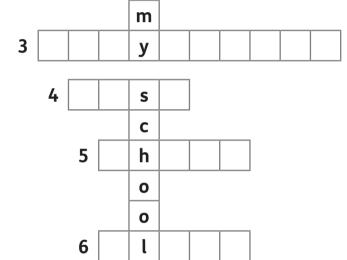
1 Write. clock teacher board chair playground desk













teacher



5





2 Circle the odd one out. Then write.

1 pink blue teacher red2 student clock bin desk

3 green chair white black _____

4 seven three four classroom _

5 purple two ten eight _____

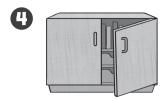
6 window door board nine

3 Write.





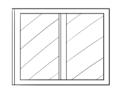




1	What is it?		
2		is it?	
3			?
,			2

- It's a <u>cupboard</u>.

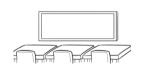
 It's _____.
- 4 Read and circle. Then colour.
 - 1 It's a door. It's orange.





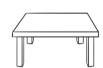
3 It's a clock. It's yellow.



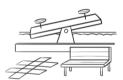


2 It's a cupboard. It's brown.



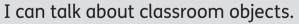


4 It's a bin. It's grey.





Unit 1 My progress \mathscr{O}



I can ask and answer What is it?

I can talk about the colour of things.

I can read a story.

I can write about my school.

I can make and play a board game.

